Brimbank City Council

Year 10 Immunisation Visit

Brimbank City Council's Environmental Health Services will be visiting your child's school during the school year for the purpose of immunising all year 10 students against Meningococcal A,C,W,Y

From 2024, the online immunisation platform Central Immunisation Records Victoria (CIRV) is used by council to obtain consent for vaccination electronically.

Councils will provide a dedicated link to schools to share with parents/guardians via the school's communication platform early in the school year. Valid consent for each vaccine must be provided by parents/guardians/medical decision maker for students to receive free adolescent vaccinations at school.

Included with this information pack are the following:

- School Immunisation Flyer
- Online Consent Guide

More information about the school vaccination program can be found by visiting: https://www.betterhealth.vic.gov.au/health/healthyliving/immunisation-in-secondary-schools

Some older children can get very concerned about the thought of having a vaccination at school. It is important to talk to them about the importance of immunisation. Explain how it will provide them with a lifetime of protection against diseases.

Some useful tips for preparing older children for school-based immunisations include:

- giving them a good breakfast
- ensure they drink enough fluids before and after the vaccination
- · making sure they wear a loose shirt on the day
- ensure they are feeling well on the day
- making sure they let the teacher or nurse know if they are feeling nervous or unwell.

Any queries please contact Brimbank City Council's Immunisation Team on 9249 4000 or by email at info@brimbank.vic.gov.au

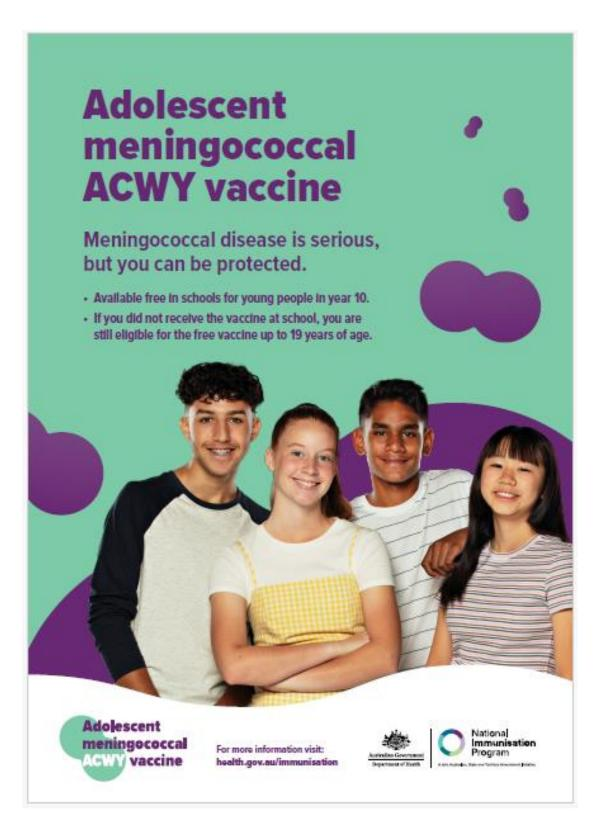
Yours faithfully

Mayfula

Mary Galea

Team Leader - Environmental Health Services





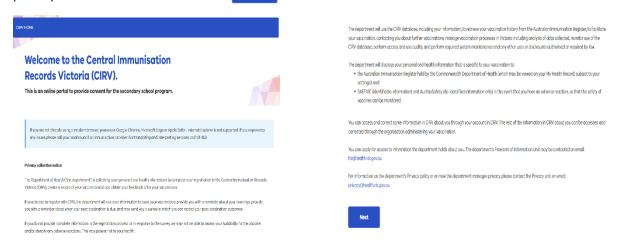


<u>Immunisation CIRV Portal – Parent/Guardian How to</u> <u>Guide</u>

(Example for Year 7; process is same for Year 10 Consent)

Step 1 – Click on CIRV URL code given by school.

Step 2 – Hyperlink takes you to 'Welcome to the Central Immunisation Records Victoria (CIRV) and privacy collection statement.



Step 3 – Enter your mobile number without spaces and click



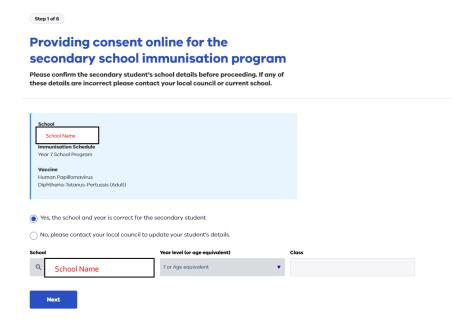
Step 4 – Enter the 6-digit code sent to your mobile number and click



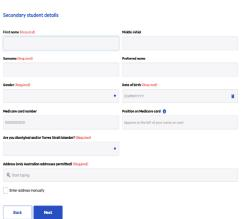


Step 5 – Confirm the school's name, year level and enter class of your child (if known). Click



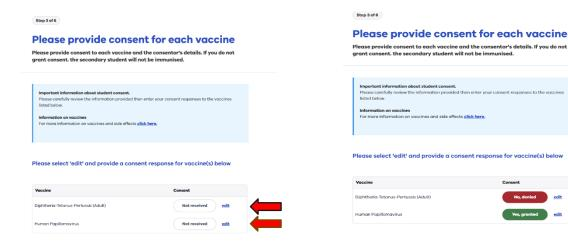


Step 6 – Confirm the school details and year level. Add in student details and click

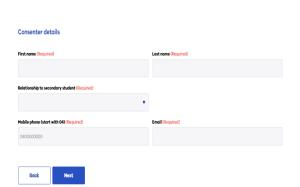


Step 7 – Consent for each vaccine/s listed. Select 'edit' for each vaccine and select either 'No, denied' or 'Yes, granted'

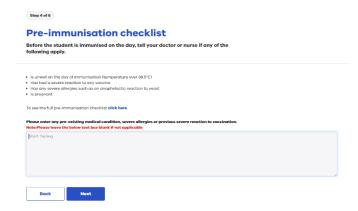




Step 8 – Add in parent/guardian details and select



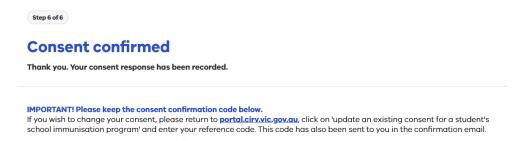
Step 9 – Add in pre-existing medical conditions, severe allergies, or previous severe reactions, if applicable. Select







Step 11 – Consent confirmed. If you have not received this message and an email confirmation at the end, it means your consent has not been sent to Council.



If you need assistance please call our friendly immunisation team at Brimbank City Council on 9249 4000.